



Air Main Charging Valves

DHS Series High Temperature AMCV Series

Air Main Charging Valve

Velocity control improves air treatment

Kaeser's air main charging valve reduces exposure to excessive velocity by automatically opening and closing to maintain a set minimum pressure in the supply side of the air system while charging the main distribution piping. This prevents damage and increases the effectiveness of air treatment equipment. It also pressurizes the entire air system in the shortest possible time.

Why your system needs a DHS charging valve

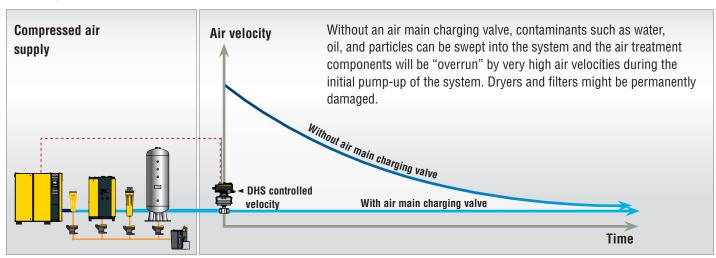
Compressed air dryers and filters are designed and rated to treat specified volumes of air at specific conditions. A refrigerated dryer, for example, is rated to achieve a specified dew point at a particular volume (scfm), pressure (100 psig), compressed air temperature (100°F), and ambient temperature (100°F).

If system pressure is not constant, the air velocity through clean air treatment equipment will fluctuate. For those operating 24 hours a day, fluctuation may be minor. If, however, compressors are shut down for any length of time (overnight, weekends, holidays), system pressure will drop significantly as air escapes through leaks. Until full, or near full, operating pressure is reached, dryers and filters may not work to specification and contaminants may be swept downstream.

Air quality protection

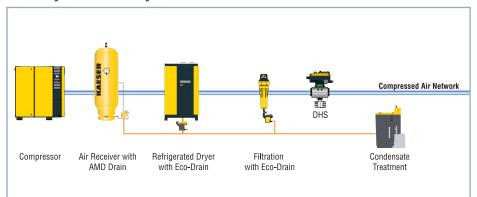
An air main charging valve controls high velocity air while an air system is being pressurized. After the air system has been pressurized, the air main charging valve also prevents exposure of air treatment components to possible overflow conditions. Leaks, artificial demand, and unregulated uses all affect the total demand for air. When this total demand reduces the system pressure, the increased air velocity may greatly reduce the effectiveness of air treatment components. A DHS charging valve prevents this condition, ensuring that dryers and filters will be able to operate according to their rated specifications.

Velocity Profile



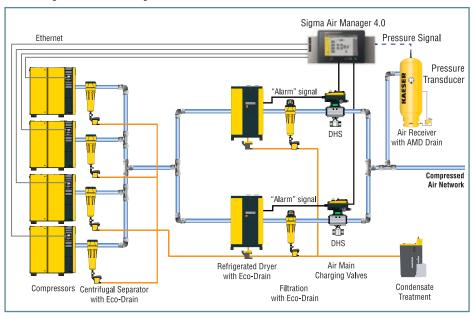
Installation Options

Priority: Air Quality



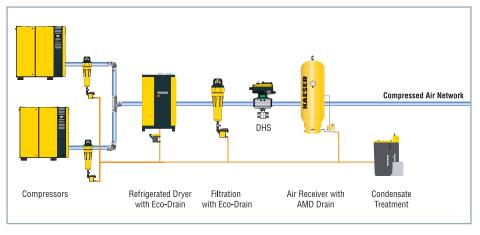
In its default configuration, the air main charging valve (DHS) is pre-set to close. If demand exceeds supply, pressure falls below the set point, or in case of power outage. It minimizes the exposure of high velocity air at start up and maintains air supply side pressure. For systems which are shut down frequently, this option further minimizes periods of high velocity air.

Priority: Air Quality



The second example shows a multiple compressor system with two parallel air treatment lines all controlled by a Sigma Air Manager (SAM) 4.0. A standard feature of the DHS is its ability to connect to a SAM 4.0. The SAM 4.0 can modify DHS 4.0 parameters and monitor for alarms. With optional inputs, the DHS can also close in case of a dryer failure.

Priority: Air Supply



When the supply of air is the priority, the air main charging valve is set so that the default is "normally open". In case of power failure, the valve remains open, ensuring air supply. For systems which are shut down infrequently and have no leaks in the supply side piping, this field adjustable setting allows for any storage receiver after the air main charging valve to supplement air during start up conditions, further minimizing system exposure to high velocity air.

Technical Specifications

DHS Series

Connection (in.)	Max. Working Temperature (°F)	Max. Working Pressure (psig)	Dimensions W x D x H (approx. in.)	Weight (lbs.)			
DHS with Ball Valve							
1 NPT	140	232	9 x 6.8 x 13	14			
1-1/2 NPT			9 x 6.8 x 14.6	21			
2 NPT			9 x 6.8 x 15.3	26			
DHS with Butterfly Valve							
2 Flange	140	232	8.6 x 4.4 x 16.3	18			
3 Flange			10.2 x 6.3 x 19.4	23			
4 Flange			11.8 x 7.3 x 21.5	31			
6 Flange			15.7 x 9.5 x 25.2	56			
8 Flange			18.7 x 12 x 28.8	77			

NOTE: All DHS Series models operate on 24 VDC or 115 V / 1 ph / 60 Hz power supply.

High pressure models available — consult factory.



AMCV High Temperature Series

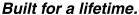
Connection (in.)	Max. Working Temperature (°F)	Max. Working Pressure (psig)	Dimensions W x D x H (approx. in.)	Weight (lbs.)		
AMCV High Temperature with Butterfly Valve						
2-1/2 Flange	400	232	10 x 7 x 25	33		
3 Flange			10 x 7.5 x 25	37		
4 Flange			13 x 9 x 28	58		
6 Flange			13 x 11 x 31	79		
8 Flange			16 x 13.5 x 35	127		

NOTE: For use with heated desiccant and heat of compression dryers without aftercoolers.

All AMCV Series models require 115V/1 ph/60 Hz power supply.

Specifications are subject to change without notice.







Kaeser Compressors, Inc.

511 Sigma Drive Fredericksburg, VA 22408 USA Telephone: 540-898-5500 Toll Free: 800-777-7873 info.usa@kaeser.com

Kaeser Compressors Canada Inc.

3760 La Verendrye Street Boisbriand, QC J7H 1R5 CANADA Telephone: (450) 971-1414 Toll free: (800) 477-1416 info.canada@kaeser.com

Kaeser Compresores de México S de RL de CV

Calle 2 #123
Parque Industrial Juríca
76100 Querétaro, Qro.
Telephone: 01 (442) 218 64 48
sales.mexico@kaeser.com

www.kaeser.com

Kaeser Compresores de Guatemala y Cia. Ltda.

Calz. Atanasio Tzul 21-00, zona 12 El Cortijo II, Bodega 501 01012-Guatemala City Telephone: +502 2412-6000 info.guatemala@kaeser.com





